

# CONNECT the RED

- 4 Canvas modules
  - Financial Wellness
  - Civics Engagement Concepts
  - AUBURNACHIEVE
  - Written Communication & Articulation Concepts
- Completed before Camp War Eagle

>98%

response rate

Incoming freshmen

# ACHIEVE the REED

- First Destination Survey
  - Post-graduation plans
  - Satisfaction with outcome
  - Desired career outreach
- Completed within 2 weeks of graduation
- 6-month follow-up process

>98%

response rate



## **GRADUATION**

First Destination Survey (FDS) runs for the final two weeks of each semester



First destination outcome data finalized and shared with campus and NACE



## **EACH NOVEMBER**

National Clearinghouse Student graduate enrollment data requested



## 2 MONTHS **POST-GRADUATION**

First destination data request sent to all academic colleges



SIX-MONTH **FOLLOW-UP PROCESS** 



Final follow-up survey Final phone calls



## **3 MONTHS POST-GRADUATION**

Initial follow-up survey sent to anyone who did not indicate Full Time, Military, or Graduate School on the FDS



LinkedIn data search

### **5 MONTHS POST-GRADUATION**

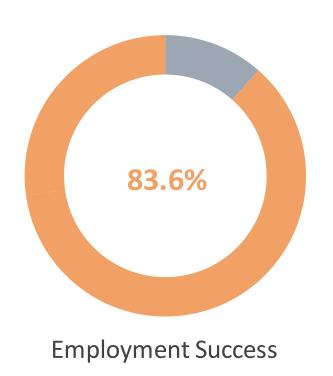
Initial phone calls





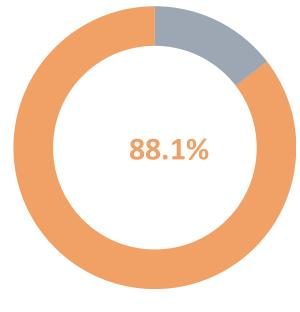
# ACHIEVE the REED

Class of 2023 by the #s



84.7%

**Overall Success** 



**Continuing Education Success** 

# ACHIEVE the REED

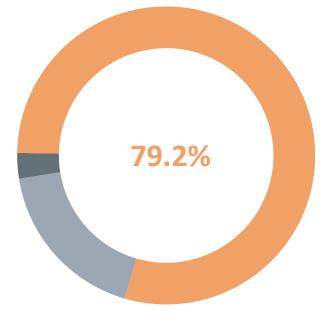
Class of 2023 by the #s



# of Offers

\$59,608

Average Salary
Range: \$15,000-\$500,000



**Top Choice** 

## AUBURN GRAD CAREER SURVEY

- Collects career pathway data
  - Current outcome
  - Academic & co-curricular reflections
  - Career satisfaction & trajectory

12% \_ 20%



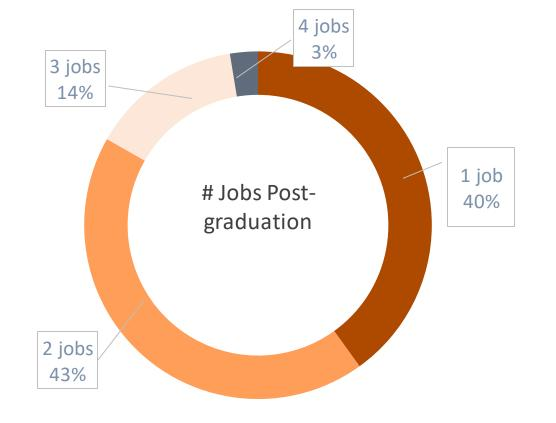
2023 **2024** goal Alumni, 3-years post-gr

## AUBURNGRAD CAREER SURVEY

Class of 2020 by the #s

93%

Would attend Auburn again



\$74,602

**Average Salary** 

## CLASS OF 2020 A QUICK COMPARISON



#### **AT-GRADUATION**

- Overall Success Rate: 78.8%
- Overall Employment Success Rate: 76.6%
- Overall Education Success Rate: 84.4%

### **3-YEARS POST-GRADUATION**

- Overall Success Rate: 98.6%
- Overall Employment Success Rate: 98.5%
- Overall Education Success Rate: 98.9%

## ACHIEVEMENT

(Academics + Activities) Articulation



## **FOCUS**

- Any element of the achievement framework
- Post-graduation career outcomes
  - Employment, continuing education, salary, etc.

#### **DEADLINE**

Rolling

### **SUPPORT**

- Analytic
- Monetary
- Development and Implementation



## **FOCUS**

- Any element of the achievement framework
- Post-graduation career outcomes
  - Employment, continuing education, salary, etc.

## **DEADLINE**

Rolling

### **SUPPORT**

- Analytic
- Monetary
- Development and Implementation



## **FOCUS**

- Any element of the achievement framework
- Post-graduation career outcomes
  - Employment, continuing education, salary, etc.

#### **DEADLINE**

Rolling

### **SUPPORT**

- Analytic
- Monetary
- Development and Implementation



### **FOCUS**

- Any element of the achievement framework
- Post-graduation career outcomes
  - Employment, continuing education, salary, etc.

#### **DEADLINE**

Rolling

#### **SUPPORT**

- Analytic
- Monetary
- Development and Implementation



Project budgets have been anywhere between \$5,000 and \$100,000.

## SAMPLE BRIGHT IDEA GRANTS

## Department of Curriculum and Teaching

Teacher preparation and licensing test prep



## Department of Mathematics and Statistics

Enhancing career education for students earning graduate degrees



## **College of Engineering**

Formative career development and oral and written articulation education



https://eng.auburn.edu/cdcr/ faculty/next-level-program

## Department of World Languages, Literatures, & Cultures

Enhancing linguistic proficiency and assessment tools



\*\*\*19 PROJECTS STARTED AS OF MARCH 2024 - MORE THAN \$200,000 PROVIDED IN YEAR 1

